





Diving

Touring Tender



Discover a wealth of brand new features on these compact yet roomy and sporting boats.

VIERCURY

2

ROURY

High value and affordable fun on the water

MERCURY is known for its outstanding quality and excellent reliability at a competitive price.

The MERCURY brand is owned by the Brunswick group. Brunswick is featuring the world's premier brands in the marine, fitness, bowling and billiards industries. Brunswick Marine in EMEA has been setting the standard for well over 60 years.

What's new for Mercury Inflatable?

In 2012, Brunswick Marine in EMEA decided to rebrand its line of inflatable boats from Quicksilver to the Mercury brand. This branding change was part of a global strategy to harmonize its inflatable boat offering with other regions in the world and to achieve further alignment with customers' expectations.

In addition a number of product upgrades, design change have been implemented to make the Mercury inflatable product the perfect choice for multiple uses.

The entire line of Mercury inflatables now has a round end cone as a harmonized signature worldwide.

The Dinghy series introduces new ropes and rope holders as well as new robust oars and oars locks.

From the compact Dinghy 200 all the way up to the 470 Heavy Duty, the Mercury inflatable range comprises no less than 28 models. So whether you need a ship-to-shore tender craft or a lightweight, nimble, and affordable boat for family outings at the lake or beach, Mercury inflatable boats are up to the task.

The very best in engine power and navigation MERCURY & MARINER

You may choose among our vast range of robust and powerful Mercury or Mariner outboard engines, the most popular of all time. You will own state of the art engine power and be able to take your boat out to enjoy fun on the water.

Additionally, you will benefit from a national and international network of dealers.

On top of this, a five-year warranty program is applicable for all eligible Mercury and Mariner outboard engines*. The program will be offered to owners of new Mercury and Mariner outboard engines**.

The warranty applies to Mercury and Mariner Verado[®], OptiMax[®] and FourStroke engines purchased in Europe, the Middle East, Africa and the CIS region. The five years of comprehensive factory-backed coverage includes labour for failures caused by defects in material or workmanship. What's more, the new warranty is transferable if the engine is sold within the five-year warranty period. The warranty applies to recreational use only. Warranties on high performance engines and engines used for racing or commercial purposes remain unchanged.



Content



- 22 Accessories
- 23 Specifications



* Conditions and exclusions apply. Promotion excludes Mercury Racing and Mercury Performance Products.
** Provided that all extended warranty conditions are met.

Benefits

Mercury benefits include:



MERCURY Inflatable are produced with MEHLER Haku®, a heavy-duty, long-life fabric, which offers excellent resistance against UV, cuts, abrasions and normal wear and tear. This fabric also offers maximum resistance against high temperatures, moisture and dirt.

MERCURY Inflatable offer one of the best guarantees in the market including 5 years warranty on the Haku[®] fabric and air holding thermowelded seams giving you assurance of our commitment to quality (excluding Dinghy Series).



The floors

Air Deck floor

All Air Deck models are featured with a X-stitch inflated floor that provides additional floor rigidity compared with traditional drop-stitching. Our Air Deck floors are also featured with anti-slip.

Enduro floor

The Enduro models are equipped with a sectional fibreglass floor. Fibreglass floors replace the traditional plywood floors that are less water resistant.

MERCURY applies the exclusive technique

of THERMOWELDING when assembling the PVC

Haku[®] fabric of its tubes. This process combines

fusion welding with high pressure bonding of

double internal/external tapes, and is used to

assemble the different parts of the tubes with

welds stronger than the material itself.

XS floor


The XS floor is featured on all XS models. These are highly resistant floors made of aluminium and suited for high demanding applications or extensive use.

Rigid Hull floor

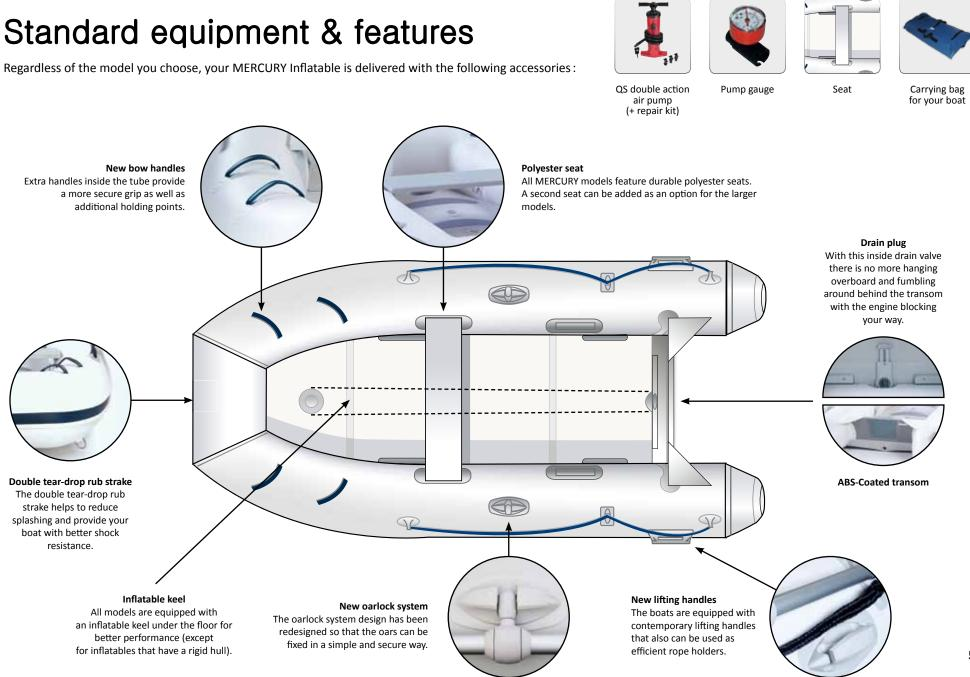
The rigid hull floor is composed of a fibreglass hull and deck. This design offers total boating pleasure and increased safety. This type of floor is used exclusively on the OCEAN RUNNER. These RIBs are ISO compliant and certified.



Fold-down rowlocks are stored on the outside of the tube. The combined oar retainer and rope holder provide an elegant and clean look. The swim platform-mounted davits are easy to install.



To protect against cracking and decay, all transoms are made waterproof by two heavy-duty ABS layers which ensure greater durability compared to traditional plywood transoms. Transoms are equipped with an engine pad and plate for your outboard as well as a standard transom cap to avoid knocks when rigging the boat. Stainless steel towing holes are included in the transoms for skiing, wakeboarding or tubing.









240/200

_



These two recent models are likely to be adopted by individuals on holiday, anglers and, why not children who want to have fun near the shore?

2 years warranty on DINGHY series.

- Very competitive pricing.
- Two additional inflatable compartments for increased safety.
- Standard bench seat.
- Compact size (ideal for transport and if used as a tender).

- New robust oars and oars lock.
- New stronger ropes and rope holder.

Ultra Light 250



8

Ultra Light 250

MERCUR

MERCURY



ULTRA LIGHT

250/220

Ultra Light	250	220
Max. persons	3+1	3
Max. HP	6	4
Max. engine weight (Kg)	30	30
Weight (Kg)	37	33
Length (M)	2.50	2.20

• Comfortable and versatile.

- Compact size.
- Lightweight.

- Rounded cones decrease the craft length whereas the inner space remains unchanged.
- High quality inflatable floor ensures total comfort.
- The inflatable keel provides increased safety on board and ensures better steering and handling performance.
- With X-Stitch[™] air floor.





AIR DECK Deluxe

320/290/250/220

Air Deck Deluxe	320	290	250	220
Max. persons	5	4	3+1	3
Мах. НР	20	15	8	5
Max. engine weight (Kg)	60	60	40	30
Weight (Kg)	46	43	40	37
Length (M)	3.20	2.90	2.53	2.20



Are you looking for an inflatable boat with an elegant and contemporary design? With an attractive design and its faultless quality, the AIR DECK DELUXE series offers top of the range quality in build and design.

- Dual colour PVC Haku[®] tube in white with navy blue decoration.
- Air Deck inflatable floor (see product benefits).
- Inflatable keel for genuine performance.
- Rubbing strake around the tube.
- Polyester bench seat.
- Safety handles for secure grip.
- Protected stern transom.
- Rounded cones decrease the craft length whereas the inner space remains unchanged.
- With new design X-Stitch[™] air floor.

Thanks to all of the features above the AIR DECK DELUXE crafts set an example for quality and great design.

Models 290 & 320 can be used for short coastal trips or inland and intra coastal boating around islands.





Air Deck Fishing 320

MERCURY

D



AIR DECK Fishing 320/290



Another recent product range, including the same technical features as the AIR DECK DELUXE. The AIR DECK FISHING is ideal for adventurers and fishermen.

- Dark grey PVC Haku[®] fabric.
- Air Deck inflatable floor (see product benefits).
- Tube with standard protection when mooring and a bow roller plus a rubbing strake around the tube.
- Rod holder at the rear end of the tube.
- Two removable polyester bench seats with an integrated foam cushion.
- Rounded cones decrease the craft length whereas the inner space remains unchanged.
- With X-Stitch[™] air floor.

With the MERCURY 5-year warranty on the fabric and seams, the AIR DECK FISHING is the ideal craft for your next fishing trip.





THE MARINE

14

MERCURY

Sport 320 Enduro

l)



415 / 365 XS 320 / 290 / 250 / 220 ENDURO

	х	S	ENDURO				
Sport	415	415 365 320		290	250	220	
Max. persons	8	6	5	4	3+1	3	
Max. HP	30	25	20	15	8	5	
Max. engine weight (Kg)	85	85	60	60	40	30	
Weight (Kg)	121	101	62	57	52	44	
Length (M)	4.15	3.65	3.20	2.90	2.53	2.20	



Stainless steel D ring

The SPORT ENDURO range includes 4 models in grey PVC Haku[®] fabric.

The models 220 up to 320 include :

 Enduro floor made of high-resistance material.
 No specific maintenance required; simply rinse it with water (see product benefits).

Models XS 365 & 415, with certification for more engine power and a more rigid structure :

- XS floor made of aluminium which is exceptionally resistant (see product benefits).
- Increased power allows coastal family boating, water sports and sea fishing.
- New rounded cones provide an elegant line to the boat.





ADVENTURE

365 XS 320/290/250 ENDURO





Reinforced and anti slip tube



Stainless steel D ring



XS **ENDURO** Adventure 365 290 250 320 6 5 4 3+1 Max. persons Max. HP 25 20 15 8 Max. engine weight (Kg) 85 60 60 40 Weight (Kg) 105 62 57 52 Length (M) 3.65 3.20 2.90 2.53



For all adventurers, we have created the ADVENTURE series in dark green, PVC Haku[®] fabric.

The models 250 up to 320 include :

- Enduro floor made of high-resistance composite material that needs no specific cleaning, you only have to rinse it with water (see product benefits).
- Particularly designed for anglers.
- New rounded cones provide an elegant line to the boat with same inner space.

The model XS 365, with certification for more engine power and more rigid structure :

- XS floor made of aluminium which is exceptionally resistant (see product benefits).
- Rounded cones decrease the craft's length whereas the inner space remains unchanged.
- Especially designed to suit the needs of sea fishermen and scuba divers.



Jockey Junior Available on :



Heavy-Duty 415



18

3

Heavy-Duty 415

. . . .

MERCURY

State of the state

MERCUN



HEAVY-DUTY

470/415/365 XS

Heavy-Duty XS	470	415	365
Max. persons	10	8	6
Max. HP	55	30	25
Max. engine weight (Kg)	130	85	85
Weight (Kg)	176	120	100
Length (M)	4.70	4.15	3.65



- Red-tube boats easy to spot. Used for rescue or coastal surveillance, also chosen by divers and anglers to be easily spotted at sea.
- Designed with the new rear cones, decreasing the craft's length while maintaining its inner space.
- XS floor made of aluminium which is exceptionally resistant (see product benefits).



The 470 XS has a new hull which is shaped like a catamaran with 2 small tubes next to the main one. This model can be equipped with an engine up to 50 HP, enabling a rescue team to quickly get to the scene in case of an emergency.





Jockey Junior Available on :	Jockey Sport Available on :	Pack Comfort Available on :
365 XS	415 XS	415 XS
	470 XS	470 XS





OCEAN RUNNER

420/340/290

Ocean Runner	420	340	290
Max. persons	7	5	4
Max. HP	40	25	10
Max. engine weight (Kg)	110	85	45
Weight (Kg)	113	89	65
Length (M)	4.20	3.40	2.90



Bow storage locker (on the 340 & 420)



Internal & external towing/lifting points

The OCEAN RUNNER boats consist of three new RIBs introduced under the MERCURY brand. With their sportive and dynamic lines they are designed to support the pleasure of the boating. Based on your choice of water activities you can customize your boat with specific accessories packages.

OCEAN RUNNER 290

- For safe intra coastal navigation and ideal for easily shuttling passengers.
- The optional "Junior" single jockey console is perfect for those who are seeking a more sportive look.

OCEAN RUNNER 340

340

- Boat with sport aptitude; can be equipped with the optional "Junior" or "Sport" consoles.
- Bow locker will prevent your items from getting wet.
- Ideal for a yacht with davits or rear storage.


OCEAN RUNNER 420, available in three versions:

- Open, with tiller operated outboard engine.
- Sport version, with double Sport jockey console.
- Comfort version, with Comfort Centre console and 2 main comfort seat.



Accessories

Remember, life vests float. You don't. Always use your engine's safety stop lanyard.



Specifications

NOTE : Due to our constant efforts to offer the finest products available, Mercury Inflatable reserves the right to change specifications without notice.

WARRANTY: Brunswick Marine in EMEA backs every 2012 Mercury Inflatable with a full five-year limited warranty on fabric and air holding seams (except for the DINGHY series for which it is two years).



		CE Design category	Bagged dimensions (cm)	Max. load. (kg)	Max. HP (all short shaft*)	Max. engine weight (kg)	Max. persons	Number of air chambers	Length (cm)	Width (cm)	Tube diameter (cm)	Weight incl. oars (kg)
Dinghy	240	D	100 X 56 X 26	315	3.5	20	3	2+keel+floor	240	132	34	23
	200	D	101 X 56 X 26	255	3.3	20	2	2+keel+floor	200	125	34	20
Ultra Light	250	D	100 X 56 X 35	481	6	30	3+1	3+keel+floor	250	152	40	37
	220	D	102 X 56 X 30	430	4	30	3	3+keel+floor	220	152	40	33
Air Deck Deluxe	320	С	102 X 56 X 46	670	20	60	5	3+keel+floor	320	154	40	46
	290	С	102 X 56 X 40	635	15	60	4	3+keel+floor	290	154	40	43
	250	D	102 X 56 X 35	545	8	40	3+1	3+keel+floor	253	154	40	40
	220	D	102 X 56 X 30	480	5	30	3	3+keel+floor	220	154	40	37
Air Deck Fishing	320	С	102 X 56 X 46	670	20	60	5	3+keel+floor	320	154	40	49
	290	С	102 X 56 X 40	635	15	60	4	3+keel+floor	290	154	40	43
Sport	415 XS	с	145 X 65 X 38	950	30	85	8	3+keel	415	188	48	121
	365 XS	c	143 X 63 X 38	750	30 25	85	6	3+keel	365	175	48	101
		L	128 × 02 × 33	750	25		0	JTREEL	303	1/5	40	101
	320 Enduro	с	102 X 56 X 46	570	20	60	5	3+keel	320	154	40	62
	290 Enduro	С	102 X 56 X 40	520	15	60	4	3+keel	290	154	40	57
	250 Enduro	D	102 X 56 X 35	450	8	40	3+1	3+keel	253	154	40	52
	220 Enduro	D	102 X 56 X 30	390	5	30	3	3+keel	220	154	40	44
Adventure	365 XS	С	128 X 62 X 35	750	25	85	6	3+keel	365	175	46	105
-	320 Enduro	С	102 X 56 X 46	570	20	60	5	3+keel	320	154	40	62
	290 Enduro	С	102 X 56 X 40	520	15	60	4	3+keel	290	154	40	57
	250 Enduro	D	102 X 56 X 35	450	8	40	3+1	3+keel	253	154	40	52
Heavy-Duty	470 XS*	С	156 X 75 X 45	1200	55	130	10	5+keel	470	216	54	176
	415 XS	С	145 X 65 X 38	950	30	85	8	3+keel	415	188	48	120
	365 XS	С	128 X 62 X 35	750	25	85	6	3+keel	365	175	46	100
Ocean Runner	420*	С	320 X 110 X 65	800	40	110	7	4	420	180	47	113
	340	с	270 X 120 X 50	515	25	85	5	3	340	176	41	89
	290	D	245 X 115 X 50	420	10	45	4	3	290	162	41	65

*Except Ocean Runner 420 & Heavy-Duty 470 XS: Long shaft.

Get more out of Mercury Inflatable

Find detailed boat specifications and features at www.mercury-inflatable.com - the ultimate source for Mercury Inflatable boats.

www.mercury-inflatable.com





art #: 90-

F

89

© 2012 Brunswick Marine in EMEA. All Rights Reserved.



Brunswick Marine in EMEA continuously explores means to improve the products it designs, manufactures and distributes. Every effort is made to produce sales and service literature which is current. Changes to specifications of engines, boats and accessories are ongoing. This brochure should not be regarded as a precise guide to the latest specifications. This brochure is also not an offer for sales of any particular engine, boat or accessory. Distributors and delers are not agents of Brunswick Marine *in* EMEA or one of its affiliates and they have no authority to bind Brunswick Marine *in* EMEA by any express undertaking or representation, including but not limited to representations of products, sales, applications or service nature. Not all products are available in all countries and some are available only in limited quantities. Some products shown in this catalogue are equipped with optional accessories. Please see your local dealer.

Visit www.brunswick-marine.com